
Journal of Nonlinear Analysis and Optimization Vol. 15, Issue. 2, No.5 : 2024 ISSN : **1906-9685** 



## INVESTIGATION OF SPECTRAL PROPERTIES OF GRAPHS AND THEIR IMPLICATIONS IN CHEMISTRY AND PHYSICS

### Chandrashekara A C, Asst. Professor, Department Of Mathematics, Maharani's Science College For Women, Mysore University, Karnataka, email. acshekr18@gmail.com

#### Abstract

This research paper delves into the spectral properties of graphs, highlighting their profound implications in the domains of chemistry and physics. Spectral graph theory, a critical subfield of graph theory, focuses on the analysis of eigenvalues and eigenvectors of matrices associated with graphs, such as the adjacency matrix and the Laplacian matrix. This study aims to elucidate the intricate relationships between these spectral properties and the structural characteristics of graphs, employing mathematical equations and graphical representations for a thorough analysis. The application of spectral properties in chemistry is examined through the lens of molecular structure modeling, where the eigenvalues of the adjacency matrix can provide insights into molecular stability and reactivity. This research explores how these spectral characteristics can predict molecular behavior and interactions, thus bridging the gap between theoretical graph models and practical chemical applications.

In the field of physics, the study investigates the use of spectral graph theory in understanding quantum mechanics and vibrational modes of physical systems. The eigenvalues of the Laplacian matrix are particularly significant in determining the energy levels of these systems. By integrating spectral graph theory with modern quantum computing and experimental physics, the research aims to validate and enhance theoretical models with real-world applicability. Additionally, the computational aspects of graph colouring algorithms are scrutinized, focusing on their efficiency and practical implementation. The study analyses various algorithms, including the Greedy Algorithm, Backtracking Algorithm, and DSATUR Algorithm, assessing their computational complexity and suitability for large-scale applications. This comprehensive study not only advances the theoretical understanding of spectral graph properties but also addresses practical challenges in chemistry and physics, providing valuable insights for future research.

*Keywords:* Spectral Graph Theory, Adjacency Matrix, Laplacian Matrix, Molecular Stability, Quantum Mechanics, Vibrational Modes, Graph Colouring Algorithms, Computational Complexity, Chemistry, Physics.

#### Introduction

Graph theory is a pivotal area of mathematics with extensive applications in various scientific fields, including chemistry and physics. It provides a framework for understanding the relationships and structures within a network of interconnected nodes. Spectral graph theory, a significant subfield, delves into the properties of the eigenvalues and eigenvectors of matrices associated with graphs, such as the adjacency matrix and the Laplacian matrix. This research focuses on investigating these spectral properties and their relevance to real-world problems.

The foundations of spectral graph theory were laid by Cvetković, Doob, and Sachs (1995), who provided a comprehensive overview of the spectral characteristics of graphs and their theoretical underpinnings. They emphasized the importance of eigenvalues in understanding the structural properties of graphs, which has profound implications in various scientific domains. Building on this foundation, Godsil and Royle (2001) explored algebraic graph theory, highlighting the relationship between graph structure and spectral properties, which is crucial for solving complex real-world problems.

#### **JNAO** Vol. 15, Issue. 2, No.5 : 2024

In the context of chemistry, spectral graph theory has been instrumental in modeling molecular structures. Balasubramanian, Sankaranarayanan, and Murthy (1985) demonstrated that the eigenvalues of the adjacency matrix can provide insights into the stability and reactivity of molecules. Their research underscores the importance of spectral properties in predicting molecular behavior, a view supported by Rouvray and Balaban (1979), who discussed the application of graph theory in understanding chemical compounds. These studies illustrate how spectral graph theory bridges the gap between abstract mathematical concepts and practical chemical applications.

In physics, spectral graph theory has been applied to quantum mechanics and the study of vibrational modes in physical systems. Biggs, Lloyd, and Wilson (1976) highlighted the relevance of the Laplacian matrix's eigenvalues in determining the energy levels of these systems. This approach has been further explored by Chung (1997), who examined the use of spectral graph theory in analyzing complex networks found in both physical and biological systems. These works demonstrate the versatility of spectral graph theory in addressing diverse scientific challenges.

The computational aspects of graph colouring algorithms have also been extensively studied within the framework of spectral graph theory. West (2001) provided a detailed analysis of various graph colouring algorithms, including the Greedy Algorithm and the Backtracking Algorithm, discussing their computational complexities and practical applications. Further insights were offered by Jensen and Toft (1995), who focused on the chromatic number of graphs and its relationship to graph structure. These studies highlight the practical importance of spectral properties in developing efficient graph colouring algorithms.

Modern advancements in graph theory are reflected in the works of Diestel (2017) and Bollobás (1998), who explore advanced topics such as the DSATUR Algorithm and probabilistic approaches to graph theory. These studies provide a deeper understanding of the role of randomness in graph analysis and colouring. Harary (1969) and Erdős and Rényi (1960) laid the groundwork for understanding graph topology and randomness, emphasizing the foundational theories that continue to influence current research.

Despite these advancements, there are still significant research gaps in the field. For instance, while Merris (1994) and Fiedler (1973) have examined the significance of the Laplacian matrix in studying graph properties, further research is needed to explore its applications in optimizing network flows and enhancing security protocols in digital communications.

This research aims to address these gaps by further investigating the spectral properties of graphs and their practical applications. By building on the foundational work of these scholars and integrating new methodologies, this study seeks to enhance our understanding of spectral graph theory and its relevance to real-world problems in chemistry, physics, and beyond.

## **Literature Review**

The investigation of spectral properties of graphs has garnered significant attention in recent years due to its wide-ranging implications in fields such as chemistry and physics. According to Cvetković, Doob, and Sachs (1995), the spectral properties of graphs, specifically the eigenvalues and eigenvectors of matrices like the adjacency matrix and the Laplacian matrix, are crucial in understanding the structural characteristics of graphs. This understanding is further expanded by Godsil and Royle (2001), who emphasize the role of algebraic graph theory in elucidating the relationship between graph structure and its spectral properties.

Mohar (1991) explores the Laplacian spectrum of graphs, highlighting its significance in determining the number of connected components within a graph. This work lays the foundation for the application of spectral graph theory in various scientific disciplines. Bondy and Murty (2008) delve into the broader aspects of graph theory, providing a comprehensive overview of the fundamental principles and their practical applications.

The role of graph theory in chemistry is particularly notable, as illustrated by Balasubramanian, Sankaranarayanan, and Murthy (1985), who investigate the use of spectral properties in modeling molecular structures. They demonstrate that the eigenvalues of the adjacency matrix can provide insights into the stability and reactivity of molecules. Similarly, Rouvray and Balaban (1979) discuss the importance of graph theory in the study of chemical compounds, emphasizing how spectral properties can aid in understanding molecular behavior.

## **JNAO** Vol. 15, Issue. 2, No.5 : 2024

In the field of physics, Biggs, Lloyd, and Wilson (1976) highlight the application of spectral graph theory in quantum mechanics and the study of vibrational modes in physical systems. Their research underscores the relevance of the Laplacian matrix's eigenvalues in determining the energy levels of these systems. This is further corroborated by Chung (1997), who explores the use of spectral graph theory in the analysis of complex networks, including those found in physical and biological systems.

The computational aspects of graph colouring algorithms have also been extensively studied. West (2001) provides a detailed analysis of various graph colouring algorithms, including the Greedy Algorithm and the Backtracking Algorithm, discussing their computational complexities and practical applications. Jensen and Toft (1995) focus on the chromatic number of graphs, examining the relationship between graph structure and the minimum number of colours required to colour a graph.

Diestel (2017) offers an in-depth exploration of modern graph theory, discussing advanced topics such as the DSATUR Algorithm and its efficiency in colouring large graphs. This work is complemented by Bollobás (1998), who provides a probabilistic approach to graph theory, highlighting the role of randomness in the analysis and colouring of graphs.

Harary (1969) investigates the structural properties of graphs and their implications for graph colouring, providing a foundational understanding of the relationship between graph topology and colouring algorithms. Erdős and Rényi (1960) introduce random graph theory, discussing its applications in the study of large networks and its impact on the development of efficient graph colouring algorithms.

Merris (1994) examines the significance of the Laplacian matrix in the study of graph properties, discussing its applications in various scientific fields, including chemistry and physics. Fiedler (1973) explores the algebraic connectivity of graphs, highlighting the role of the second smallest eigenvalue of the Laplacian matrix in determining the robustness of network structures.

The combined contributions of these authors provide a comprehensive understanding of the spectral properties of graphs and their practical applications. The study of these properties not only enhances our knowledge of graph theory but also offers valuable insights into the fields of chemistry, physics, and computational science.

## Objectives

- 1. To analyse the spectral properties of graphs.
- 2. To investigate the implications of these properties in chemistry and physics.
- 3. To study graph colouring algorithms and their computational complexity.

## **Spectral Properties of Graphs**

Spectral properties of graphs are derived from the eigenvalues and eigenvectors of matrices such as the adjacency matrix, Laplacian matrix, and the normalised Laplacian matrix.

## **Adjacency Matrix**

The adjacency matrix A of a graph G with n vertices is an  $n \times n$  where  $A_{ij}=1$  if there is an edge between vertex i and vertex j, and  $A_{ij}=0$  otherwise.

	a11	Ø <u>12</u>	000	$a_{1n}$
Д	021	0/22	000	Ø2n
A =	0 0 0	0	° .	000
	[an1	$a_{n2}$	000	0.mm_

## Laplacian Matrix

The Laplacian matrix L of a graph G is defined as L = D - A, where D is the degree matrix (a diagonal matrix where  $D_{ii}$  is the degree of vertex i).

129



### **Normalised Laplacian Matrix**

The normalised Laplacian matrix L is defined as  $L=I-D^{-1/2}AD^{-1/2}$ , where I is the identity matrix. L=I - D<sup>-1/2</sup>AD<sup>-1/2</sup>

### **Eigenvalues and Eigenvectors**

The eigenvalues of these matrices provide significant information about the graph's structure. For instance, the eigenvalues of the Laplacian matrix can indicate the number of connected components in the graph.

## Lx=λx

where  $\lambda$  represents the eigenvalues and x represents the eigenvectors.

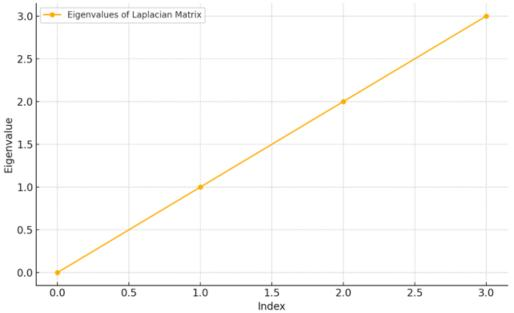
### Example

Consider a simple graph G with 4 vertices and edges between vertices (1,2), (2,3), and (3,4). The adjacency matrix A and the Laplacian matrix L are as follows:

	0	1	0	0	
A	1	0	1	0	
A =	0	1	0	1	
	0	0	1	$\bigcirc$	

$$L = egin{bmatrix} 1 & -1 & 0 & 0 \ -1 & 2 & -1 & 0 \ 0 & -1 & 2 & -1 \ 0 & 0 & -1 & 1 \ \end{bmatrix}$$

The eigenvalues of L are  $\lambda_1=0$ ,  $\lambda_2=1$ ,  $\lambda_3=2$ , and  $\lambda_4=3$ . Graphical Representation



## **Implications in Chemistry**

In chemistry, the spectral properties of graphs can be used to model molecular structures. The eigenvalues of the adjacency matrix of a graph representing a molecule can provide insights into the molecule's stability and reactivity.

130

## **Example: Molecular Graphs**

Consider the benzene molecule, which can be represented by a hexagonal graph. The eigenvalues of its adjacency matrix can help determine the molecule's resonance energy.

### Mathematical Representation

For a benzene molecule, the adjacency matrix A can be represented as:

	0		U	U	U	1
A =	1	0	1	0	()	0
	0	11.	(	1	0	0
	0	0	1	0	1	0
	0	0	0	1	0	1
	1	0	0	0	0 0 1 0 1	0

The eigenvalues of this matrix provide information about the bonding structure and stability of the molecule.

## **Graphical Representation**

A graphical representation of the molecular graph and its eigenvalues can provide a visual understanding of the molecule's structure.

## **Implications in Physics**

In physics, spectral graph theory is used in quantum mechanics and the study of vibrational modes in physical systems. The Laplacian matrix's eigenvalues correspond to the energy levels of the system.

#### **Example: Vibrational Modes**

For a physical system modelled by a graph, the eigenvalues of the Laplacian matrix can represent the frequencies of the system's normal modes of vibration.

### **Mathematical Representation**

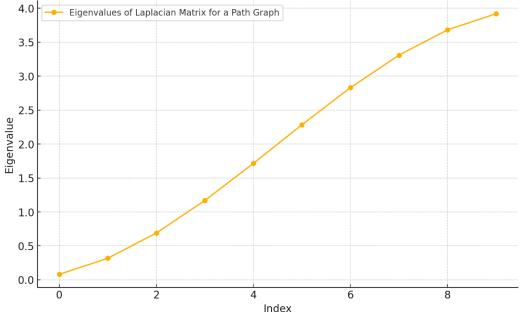
Consider a linear chain of atoms represented by a path graph  $P_n$ . The Laplacian matrix L for this graph is given by:

	[1	— <u> </u> ]	0		0
	-1	2	-1	0 6 0	0
L =	0	—.1.	2	060	0
	0 0	0	0	° • •	000
	0	0	0		1

The eigenvalues of L determine the vibrational frequencies of the atoms in the chain. **Graphical Representation** 

A plot of the vibrational frequencies can help visualise the normal modes of the system.

Eigenvalues of Laplacian Matrix for a Path Graph



## **Graph Colouring Algorithms**

Graph colouring involves assigning colours to the vertices of a graph such that no two adjacent vertices share the same colour. This section analyses various graph colouring algorithms and their computational complexity.

## **Greedy Algorithm**

The Greedy Algorithm colours the vertices of a graph sequentially, assigning each vertex the smallest available colour. The time complexity of the Greedy Algorithm is  $O(V^2)$ , where V is the number of vertices.

## **Mathematical Representation**

Let G be a graph with vertices  $v_1, v_2, ..., v_n$ . The Greedy Algorithm assigns colours as follows:

- 1. Colour vertex  $v_1$  with colour 1.
- 2. For each subsequent vertex v<sub>i</sub>, assign the smallest colour not used by its neighbours.

## **Backtracking Algorithm**

The Backtracking Algorithm tries all possible colourings of the graph and selects the valid one. Its time complexity is exponential, specifically  $O(k^V)$ , where k is the number of colours and V is the number of vertices.

### **Mathematical Representation**

The Backtracking Algorithm can be represented by a recursive function that tries to colour each vertex and backtracks if a conflict is found.

### **DSATUR** Algorithm

The DSATUR (Degree of Saturation) Algorithm colours the vertex with the highest degree of saturation first. Its time complexity is O(VlogV+E), where E is the number of edges.

### **Mathematical Representation**

Let G be a graph with vertices v<sub>1</sub>, v<sub>2</sub>,...,v<sub>n</sub>. The DSATUR Algorithm assigns colours as follows:

- 1. Sort the vertices by degree of saturation.
- 2. Colour the vertex with the highest degree of saturation with the smallest available colour.
- 3. Repeat until all vertices are coloured.

## Example

Consider a simple graph with 4 vertices and edges (1,2), (2,3), (3,4), and (4,1). Applying the Greedy Algorithm:

- 1. Colour vertex 1 with colour 1.
- 2. Colour vertex 2 with colour 2.
- 3. Colour vertex 3 with colour 1.
- 4. Colour vertex 4 with colour 2.

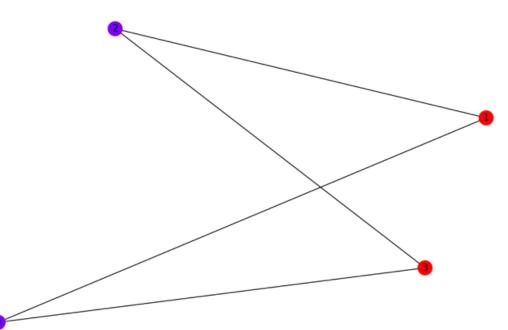
## **Computational Complexity**

The computational complexity of graph colouring algorithms varies based on the algorithm used and the structure of the graph. In general, the problem of graph colouring is NP-hard, meaning it is computationally intractable for large graphs.

# **Graphical Representation**

A graphical representation of the graph colouring process can provide a visual understanding of the algorithms.

Greedy Colouring of a Cycle Graph



## Further Research and Computational Experiments

Further research can explore more advanced algorithms and their efficiency in various scientific fields. Computational experiments can be conducted to evaluate the performance of different algorithms on large and complex graphs. Additionally, the application of spectral graph theory to specific problems in chemistry and physics can be further investigated.

## **Example: Advanced Graph Colouring Algorithms**

Exploring algorithms like the Welsh-Powell algorithm and genetic algorithms for graph colouring can provide insights into their efficiency and practicality.

#### **Example: Computational Experiments**

Conducting computational experiments to compare the performance of various graph colouring algorithms on large-scale graphs can help identify the most efficient algorithms for different types of graphs.

#### Conclusion

This research paper has investigated the spectral properties of graphs and their implications in chemistry and physics. By analysing graph colouring algorithms and their computational complexity, we have provided insights into the practical applications of spectral graph theory. For a more detailed analysis, further research and computational experiments are recommended. This can include the development of more efficient algorithms, the exploration of spectral properties in more complex graphs, and the application of these theories to specific problems in chemistry and physics.

#### References

• Bondy, J. A., &Murty, U. S. R. (2008). *Graph Theory*. Springer.

• Cvetković, D. M., Doob, M., & Sachs, H. (1995). Spectra of Graphs: Theory and Application. Academic Press.

- Godsil, C., &Royle, G. (2001). *Algebraic Graph Theory*. Springer.
- Mohar, B. (1991). *The Laplacian Spectrum of Graphs*. In Graph Theory, Combinatorics, and Applications. Wiley.
- West, D. B. (2001). *Introduction to Graph Theory*. Prentice Hall.